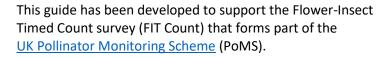
Flower-Insect Timed Count: target flower guide





Links

Introduction	2
Who is organising this project?	2
From April onwards	3
Dandelion, Taraxacum officinale agg	3
Buttercups, Ranunculus species	4
White Dead-nettle, Lamium album	5
Hawthorn, Crataegus	6
From May onwards	7
Bramble (or Blackberry), Rubus fruticosus agg	7
From June onwards	8
Lavender (or English Lavender), Lavandula angustifolia	8
Hogweed, Heracleum sphondylium	9
Common and Greater Knapweeds, Centaurea nigra and C. scabiosa	10
White Clover, Trifolium repens	11
Ragwort, Senecio jacobaea and relatives	12
From July onwards	13
Heathers, Calluna vulgaris and Erica sp	13
Thistles, Cirsium and Carduus species	14
Buddleja (or Buddleia, or Butterfly-bush), <i>Buddleja davidii</i>	17
Ivy, Hedera helix	18
Alternative flowers that are suitable for the FIT Count	19



Introduction

This document provides a guide to the 14 flower species or types that are our targets for the FIT Count. When carrying out a count, we would like you to focus on one of these target flowers if at all possible, as this will make the counts more consistent and enable us to compare insect numbers from year to year. However, if you cannot find any of the target flowers in your area you can choose another flowering plant as your focus. A list of suggested alternative flowers is given at the end.

Each target flower is shown in order of the month that they usually begin to flower, but you can use the target species for your count whenever you find them flowering, you don't have to stick to the months suggested. There is also information on where you might find the plant, any identification tips that might be needed, and how to count the flowers.

Who is organising this project?

The FIT Count is part of the Pollinator Monitoring Scheme (PoMS) within the UK Pollinator Monitoring and Research Partnership, co-ordinated by the Centre for Ecology & Hydrology (CEH). It is jointly funded by Defra, the Welsh and Scottish Governments, JNCC and project partners, including CEH, the Bumblebee Conservation Trust, Butterfly Conservation, British Trust for Ornithology, Hymettus, the University of Reading and University of Leeds. PoMS aims to provide much-needed data on the state of the UK's insect pollinators, especially wild bees and hoverflies, and the role they fulfil in supporting farming and wildlife. PoMS includes several different approaches to pollinator monitoring, including the FIT Count as well as a systematic survey of pollinators and floral resources on a network of stratified random sites across England, Scotland and Wales.

For further information about PoMS go to: www.ceh.ac.uk/pollinator-monitoring



























Defra project BE0125/ NEC06214: Establishing a UK Pollinator Monitoring and Research Partnership

This document should be cited as:

UK Pollinator Monitoring Scheme. 2019. Flower-Insect Timed Count: target flower guide. Version 4. CEH Wallingford.



From April onwards

Dandelion, Taraxacum officinale agg.



The familiar flowers of Dandelion are found in a very wide range of habitats, but prefer disturbed sites such as pastures, roadside verges, lawns, tracks, paths and waste ground.

They can be confused with other yellow composite flowers (e.g. Autumn Hawkbit, shown above) but the hollow stems and white sap are a good indication.

There are many 'micro-species' of dandelions, most of which are hard to tell apart. There is no need to identify them to micro-species level for the FIT Count.

Flower counts should be based on the number of flowerheads (indicated by circles at the top-left of the above photo collage).



Autumn Hawkbit has solid stems

Buttercups, Ranunculus species






Buttercups are well-loved flowers of grasslands and hedgerows, especially in countryside areas. They usually have five bright yellow petals. There are several species: the three most widespread ones are Creeping Buttercup (*Ranunculus repens*), Meadow Buttercup (*Ranunculus acris*) and Bulbous Buttercup (*Ranunculus bulbosa*).

There is no need to distinguish the species for the FIT Count, but if you do know which species you have used then please add that information to the recording form. (Identification tips are available on pages 50–51 of the <u>Species Identification Guide</u> from the National Plant Monitoring Scheme.)

Flower counts should be based on the number of individual flowers (indicated by white ovals shown on the top-right in the above photo collage).



White Dead-nettle, Lamium album





Found in secondary woodland, hedge-banks, waysides and rough ground, and sometimes gardens (often on fertile soils close to habitation). The white flowers have the typical shape of plants in the mint family, with the leaves looking similar to stinging nettle.

Flower counts should be based on the number of flower spikes (indicated by ovals at the top-left of the above photo collage).



Hawthorn, Crataegus





Hawthorn grows as a shrub, in woodlands or along the edges of woods, forming patches of scrub on grasslands, or as part of hedgerows. The flowers look similar to shrubs such as Blackthorn (which starts flowering earlier in the year) but the leaf shape is distinctive.

There are two species of Hawthorn: Common Hawthorn (*Crataegus monogyna*) is common throughout much of Britain, and Midland Hawthorn (*Crataegus laevigata*) that is largely confined the southern and eastern half of Britain. There is no need to distinguish the species for the FIT Count, but if you do know which species you have used then please add that information to the recording form.

Flower counts should be based on the number of individual flowers (indicated by circles at the top-left of the above photo collage). Where Hawthorn grows as a tall shrub or hedge the $50 \text{cm} \times 50 \text{cm}$ quadrat can be positioned vertically or at a convenient angle in the shrub, as long as it clearly marks out the area of flowers that you are going to use for your count.



From May onwards

Bramble (or Blackberry), Rubus fruticosus agg.

Apr	May	June	July	Aug	Sept	
-----	-----	------	------	-----	------	--



Widespread shrub with white flowers, later producing blackberries, and stems with hooked spines. Found in woods, hedges, heaths and waste places.

There are many 'micro-species' of bramble, which are hard to tell apart. There is no need to identify them to micro-species level for the FIT Count.

Flower counts should be based on the number of individual flowers (indicated by circles at the left of the above photo collage).



From June onwards

Lavender (or English Lavender), Lavandula angustifolia






A familiar plant of gardens and parks, with distinctive scented purple flowers.

Flower counts should be based on the number of flower spikes (indicated by ovals in the above photo). In dense patches of Lavender you may find that you have very many flowers to count. If so it is fine to make an estimate, e.g. by counting flowers in a quarter of the quadrat and multiplying by four to get a total for the whole quadrat.



Hogweed, Heracleum sphondylium





Found in a wide range of habitats, including rough and disturbed grassland, especially on roadsides and trackways, woodland rides, scrub, river banks, stabilised dunes, coastal cliffs, montane tall-herb vegetation and waste ground.

There are a number of roughly similar umbellifer plants, but the broad leaves and especially the non-symmetrical petals help to distinguish Hogweed from its relatives.

Flower counts should be based on the number of flower umbels (indicated by black circles at the top-right of the above photo collage).




Common and Greater Knapweeds, Centaurea nigra and C. scabiosa



Common Knapweed is found on a wide range of soils in meadows and pastures, sea-cliffs, roadsides, railway banks, scrub, woodland edges, field borders and waste ground. Greater Knapweed is found in similar situations but is most frequent on chalk or limestone soils, and is less common outside England.

There is no need to distinguish the species for the FIT Count, but if you do know which species you have used then please add that information to the recording form.

Flower counts should be based on the number of flowerheads (indicated by white circles in the above photo collage).





White Clover, Trifolium repens




Found in a wide range of grasslands, especially those that are grazed or mown, and also on waste ground and in other ruderal habitats. It is widely sown into agricultural grasslands, and on roadsides, and many commercial cultivars are available.

Flower counts should be based on the number of flowerheads (indicated by circles in the above photo).

(Red Clover is also attractive to pollinating insects, and can be used for the FIT Count as well, but if you have White Clover available then that is the one we'd like you to target first.)



Ragwort, Senecio jacobaea and relatives





Common Ragwort is widespread in grassland and especially abundant in neglected, rabbit-infested or overgrazed pastures. It can also be found on sand dunes, in scrub, open woods and along woodland rides, waste ground, road verges and waysides, and on rocks, screes and walls.

There are several other ragwort species in genus *Senecio*. Marsh Ragwort is widespread in wet grasslands and wetlands, while Hoary Ragwort is found on dry grasslands (often on chalk or limestone) in southern Britain, and Oxford Ragwort is spreading in southern Britain, especially on waste ground and roadsides. For the FIT Count you can just treat ragworts as a group, but if you do know the exact species please add it to the recording form. (Identification tips for three of the ragwort species are available on pages 55–56 of the <u>Species Identification Guide</u> from the National Plant Monitoring Scheme.)



From July onwards

Heathers, Calluna vulgaris and Erica sp.





Shrubby plants that grow on heaths, moors and nutrient-poor grasslands, and in open woodland on acidic soils. They can become the dominant species across large parts of heaths and moors.

The native Heather is *Calluna vulgaris*, but this often grows alongside related plants in genus *Erica*, including Bell Heather and Cross-leaved Heath, which have larger and more brightly-coloured flowers (see below). There are also varieties of Heather grown in gardens, some of which flower much earlier in the year. Any of these can be used for the FIT Count, and if you know which type of 'heather' you are focusing on please tell us on the recording form.

Flower counts should be based on the number of flower spikes (indicated by ovals at top-left in the above photo collage). If the flowers in your patch are very dense so it is fine to make an estimate, e.g. by counting flowers in a quarter of the quadrat and multiplying by four to get a total for the whole quadrat.



The larger, brighter flowers of Bell Heather (left, @ nz_willowherb via Flickr CC) and Cross-leaved Heath (right, @ Natural England via Flickr CC).



Thistles, Cirsium and Carduus species

Apr May June July Aug Sept	Apr	May	June	July	Aug	Sept
----------------------------	-----	-----	------	------	-----	------

There are a number of thistle species in genus *Cirsium* and genus *Carduus*. The three most widespread species are shown below, but you can choose any thistle species for your FIT Count and you don't need to know the exact species (but if you do know, please add it to the recording form, and take photos of the flowers and stems).

For all thistles flower counts should be based on the number of flowerheads (indicated by circles in the photos below).



Creeping Thistle, *Cirsium arvense*, is found in pastures, hay meadows and rough grassy places, roadsides, arable fields and other cultivated land, and in urban habitats and waste ground. It has pale, lilac-coloured flowers, and there are spines on the leaves but not on the stems.





Spear Thistle, *Cirsium vulgare*, is found in a wide range of habitats, including overgrazed pastures and rough grassland, sea-cliffs, dunes, drift lines and disturbed habitats including arable fields, spoil heaps, waste ground and burnt areas in woodland. The flowers are larger and darker purple than for Creeping Thistle, and in Spear Thistle there are spines on both the leaves and the stems.



Creeping Thistle has no spines on its stems (left), Spear Thistle has spiny stems (right).



UK Pollinator Monitoring Scheme: FIT Count target flower guide (version 4, 2019)



Marsh Thistle, Cirsium palustre, is often found in wetter habitats including fens, marshes, damp grassland, wet woodland and upland springs and flushes, but it also grows in drier conditions such as chalk download. It usually grows tall, unbranched stems, with clusters of fairly small purple flowers. Both leaves and stem are spiny. (Welted Thistle (Carduus crispus) is sometimes confused with Marsh Thistle. Welted Thistle usually has obvious branches to its stems.)



Buddleja (or Buddleia, or Butterfly-bush), Buddleja davidii





A familiar garden shrub that also grows on waste ground, by railways, in quarries, on roadsides and generally in urban habitats (where it often grows on walls and neglected buildings). It prefers dry, disturbed sites where large populations can develop from its wind-dispersed seed.

There are a range of species and varieties of Buddleja – for the FIT Count please look for the typical and most widespread species, *Buddleja davidii*, but other types of Buddleja can be used (please say on the recording form if you have used one of the others, such as *Buddleja globosa* that has smaller, rounded, orange flower spikes).

Flower counts should be based on the number of flower spikes (indicated by ovals shown bottom-left in the above photo collage).



Ivy, Hedera helix





A familiar evergreen plant that sometimes scrambles over areas of the ground (e.g. in woodlands) but will also climb using tree trunks or walls etc. as a support, where it can grow to a large size with woody stems. Only mature climbing plants produce flowers. The flowers are an inconspicuous pale greenish-yellow and appear in clusters in late summer, lasting into the autumn. They provide a very valuable nectar and pollen resource for insects late in the year.

Flower counts should be based on the number of flower heads (indicated by white ovals shown on the left in the above photo collage).



Honeybee on Ivy flower © stanze / FlickrCC



Alternative flowers that are suitable for the FIT Count

If you cannot find any of the 14 target flowers listed above you are free to choose another target that is attracting insects at your location. The list below gives some additional species that are known to attract pollinating insects, but if needed you can use other species that are not on the list. Please let us know which flower species or type you have used when adding your results to the online recording form.

For some of these species, identification tips are available in the <u>Species Identification Guide</u> from the National Plant Monitoring Scheme.

English	Taxon	Туре	Flowering	Flowering to
Red Dead-nettle	Lamium purpureum	wild	January	December
Sallow / willow	Salix	wild	February	May
Blackthorn	Prunus spinosa	wild	March	May
Lungwort	Pulmonaria	garden	March	May
Ground Ivy	Glechoma hederacea	wild (garden)	March	June
Comfrey	Symphytum officinale	garden, wild	March	June
Veronicas	Veronica	wild, garden	March	September
Apple	Malus pumila	garden, wild	April	May
Wild Cherry	Prunus avium	wild	April	May
Cow Parsley	Anthriscus sylvestris	wild	April	June
Lousewort	Pedicularis sylvatica	wild	April	July
Green alkanet	Pentaglottis sempervirens	garden, wild	April	July
Forget-me-nots	Myosotis	wild, garden	April	September
Borage	Borago officinalis	garden, agri	April	October
Firethorn	Pyracantha	garden	May	June
Rhododendron	Rhododendron ponticum	parks, gardens	May	June
Rowan / Mountain Ash	Sorbus aucuparia	wild	May	June
Bugle	Ajuga reptans	wild, garden	May	July
Cranesbills	Geranium	garden, wild	May	September
Catmint	Nepeta	garden	May	September
Red Clover	Trifolium pratense	wild, agri	May	September
Poppies	Papaver	garden, agri	May	October
Mountain Pansy	Viola lutea	wild	June	August
Yarrow	Achillea millefolium	wild, garden, agri	June	September
Bellflower	Campanula	garden, wild	June	September
Cornflower	Centaurea cyaneus	garden	June	September
Wild Carrot	Daucus carota subsp. carota	wild	June	September
Foxglove	Digitalis purpurea	wild, garden	June	September
Bell Heather/Cross-leaved Heath	Erica cinerea and Erica tetralix	wild, garden	June	September
Bird's-foot Trefoil	Lotus	wild	June	September
Tormentil	Potentilla erecta	wild	June	September
Common Toadflax	Linaria vulgaris	wild	June	October
Sow-thistles	Sonchus	wild	June	October
Wild Angelica	Angelica sylvestris	wild	July	August
Globe Thistle	Echinops	garden	July	August
Field Scabious	Knautia arvensis	wild	July	August
Rosebay Willowherb	Chamerion angustifolium	wild, brownfield	July	September
Hemp-agrimony	Eupatorium cannabinum	wild	July	September
Marjoram	Origanum	wild, garden	July	September
Fleabane	Pulicaria dysenterica	wild	July	September
Lamb's ears	Stachys byzantina	garden	July	September
Devil's-bit Scabious	Succisa pratensis	wild	July	September
Scentless Mayweed	Tripleurospermum inodorum	wild	July	September
Himalayan/Indian Balsam	Impatiens glandulifera	wild	July	October

